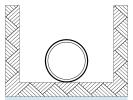


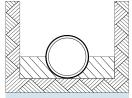
LAYING CONDITIONS

For Generations



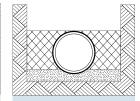
Type 1* Flat-bottom trench.† Loose backfill.

- * For 14 in. (355-mm) and larger pipe, consideration should be given to the use of laying conditions other than Type 1.
- † "Flat-bottom" is defined as undisturbed earth.
- ++ "Loose soil" or "select material" is defined as native soil excavated from the trench, free of rocks, foreign materials, and frozen earth.

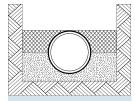


Type 2 Flat-bottom trench.† Backfill lightly consolidated to centerline of pipe.

Type 3 Pipe bedded in 4 in. (100 mm) minimum of loose soil.++ Backfill lightly consolidated to top of pipe.



Type 4 Pipe bedded in sand, gravel, or crushed stone to depth of 1/8 pipe diameter, 4 in. (100 mm) minimum. Backfill compacted to top of pipe. (Approximately 80 percent Standard Proctor, AASHTO T-99.)



Type 5 Pipe bedded in compacted granular material to centerline of pipe. Compacted granular or select material++ to top of pipe. (Approximately 90 percent Standard Proctor, AASHTO T-99.)

Notes:

Consideration of the pipe-zone embedment conditions included in this figure may be influenced by factors other than pipe strength. For additional information on pipe bedding and backfill, see ANSI/

American Association of State Highway and Transportation Officials, 444 N. Capitol St. N.W., Suite 225, Washington, DC 20001.

STANDARDS APPLICABLE TO DUCTILE IRON PIPE AND FITTINGS

THICKNESS DESIGN OF DUCTILE IRON PIPE	ANSI/AWWA C150/A21.50
DUCTILE IRON PIPE FOR WATER AND OTHER LIQUIDS	ANSI/AWWA C151/A21.51
	FEDERAL WWP421D, Grade C
DUCTILE IRON PIPE FOR GRAVITY FLOW SERVICE	ANSI/ASTM A746
DUCTILE IRON FITTINGS FOR WATER AND OTHER LIQUIDS	
3 in. through 36 in.	ANSI/AWWA C110/A21.10
DUCTILE IRON COMPACT FITTINGS	
3 in. through 24 in.	ANSI/AWWA C153/A21.53
FLANGED FITTINGS	ANSI/AWWA C110/A21.10
	ANSI B16.1
DUCTILE IRON PIPE WITH THREADED FLANGES	ANSI/AWWA C115/21.15
COATINGS AND LININGS	
Asphaltic	ANSI/AWWA C151/A21.51
	ANSI/AWWA C110/A21.10
	ANSI/AWWA C153/A21.53
Cement Lining	ANSI/AWWA C104/A21.4
Various Epoxy Linings and Coatings	MANUFACTURER'S STANDARD
Exterior Polyethylene Encasement	ANSI/AWWA C105/A21.5
JOINTS – PIPE AND FITTINGS	
Push-On and Mechanical Rubber-Gasket Joints	ANSI/AWWA C111/A21.11
	FEDERAL WWP421D
Flanged	ANSI/AWWA C115/A21.15
	ANSI B16.1
Grooved and Shouldered	ANSI/AWWA C606
PIPE THREADS	ANSI B2.1
INSTALLATION	ANSI/AWWA C600







Phillipsburg, NJ 08865 908-454-1161 atlanticstates.com



SYSTEMS COMPANY 2266 S. 6th St. Coshocton, OH 43812 740-622-6651

clowwater.com



pscipco.com

PACIFIC STATES CAST IRON PIPE CO. 1401 E 2000 S. Provo, UT 84603 801-373-6910



CANADA PIPE COMPANY ULC 1757 Burlington St. E Hamilton, ON L8N-3R5 905-547-3251 canadapipe.com



MCWANE CAST IRON PIPE CO. 1201 Vanderbilt Road Birmingham, AL 35234 205-322-3521 mcwanepipe.com

